Quick Installation Guide

Introduction

SWITCH

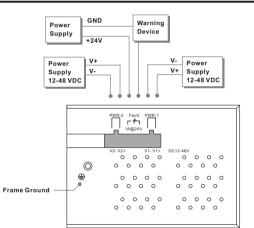
INDUSTRIAL

IES-1160 is unmanaged Ethernet switch with 16x10/100Base-(TX) ports. IES-1160 support redundant power inputs, relay output alarm, and surge protection. The wide operating temperature range from -40°C to 70°C can satisfy most of operating environments. Especially, IES-1160 features dual different redundant DC power inputs, two DC power inputs on terminal block to avoid any unexpected fails on power. Thus, IES-1160 could guarantee a non-stop operation. Therefore, the switch is one of the most reliable choice for highly-unmanaged Ethernet application.

Features

- > RJ-45 port support Auto MDI/MDI-X switching function
- > Provides Store-and-Forward switching architecture > Provides 3.2Gbps Back-plane (Switching Fabric)
- > Warning system by relay output
- > Riaid IP-30 housing design
- > DIN-Rail and wall mounting enabled

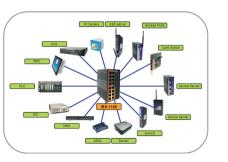
Power Connection Guide



Practical Operation

IES-1160 is usually deployed for connecting several Ethernet devices, such like Ethernet I/O, IP-Camera, etc. The designs of rugged housing and wide operating temperature, range form -40 ~ 70°C, makes IES-1160 reliably in any kinds of industrial applications.

Onnections of Ethernet devices



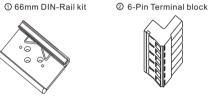


IES-1160

Installation Front Panel

• DIN-Rail Install Step LNK/ACT LED LAN Port Full Duplex LED (Amber)

Accessory





③ Dust Cover Wall-mounted Install Step



Packing list

Model Name	Model Description	Accessory
IES-1160	Industrial 16-port unmanaged Ethernet switch with 16x10/100Base-T(X)	① X 1, ② X 1, ③ X 16, ④ X 1, ⑤ X 2

Industrial Unmanaged Switch

Specifications

Power LED

Power 1 LED

Power 2 LED

Fault LED

Switch Model	IES-1160
Physical Ports	
10/100 Base-T(X) Ports in RJ45 Auto MDI/MDIX	16
Technology	
Ethernet Standards	1EEE 802.3 for 10Base-T, 1EEE 802.3u for 100Base-T(X) 1EEE 802.3t for Flow control
MAC Table	8192 MAC addresses
Priority Queues	4
Processing	Store-and-Forward
Switch Properties	Switching lateency: 9 us Switching bandwidth: 3.2Gbps
LED indicators	
Power indicator	Green: Power LED x 3
Fault Indicator	Amber: Indicate power failed warning
10/100Base-T(X) RJ45 Port Indicator	Green for port Link/Act. Amber for Duplex/Collision
Fault contact	
Relay	Relay output to carry capacity of 1A at 24VDC
Power	
Redundant Input power	Dual DC inputs. 12-48VDC on 6-pin terminal block
Power consumption(Typ.)	9 Watts
Reverse polarity protection	Present
Overload current protection	Present on terminal block
Physical Characteristic	
Enclosure	IP-30
Dimension (W x D x H)	74.3(W)x109.2(D)x153.6(H) mm (2.93x4.3x6.05 inch)
Weight (g)	1060g
Environmental	
Storage Temperature	-40 to 85°C (-40 to 185°F)
Operating Temperature	-40 to 70°C (-40 to 158°F)
Operating Humidity	5% to 95% Non-condensing
Regulatory approvals	
EMI	FCC Part 15, CISPR (EN55022) class A
EMS	EN61000-4-2 (ESD), EN61000-4-3 (RS), EN61000-4-4 (EFT), EN61000-4-5 (Surge), EN61000-4-6 (CS), EN61000-4-8, EN61000-4-11
Shock	IEC60068-2-27
Free Fall	IEC60068-2-32
Vibration	IEC60068-2-6
Safety	EN60950-1
Warranty	5 years



QIG

1907-2-29-IES1160-0