



tDS-712(i)



tDS-700-T Series



tDS-700 Series



tDSM-712

**A** Features

- Incorporates any RS-232/422/485 serial device in Ethernet
- Application Modes: Virtual COM, TCP Server, TCP Client
- VxComm Utility supports 32/64-bit Windows 7 SP1/10/2012/2016
- Max. connections: 1 socket per serial port is suggested
- Supports pair-connection (serial-bridge, serial-tunnel) applications
- Supports UDP responder for device discovery (UDP) Search)
- Tiny Web server for configuration (HTTP)
- Contains a 32-bit MCU that efficiently handles network
- Allows automatic RS-485 direction control
- Power or Signal isolation for i versions





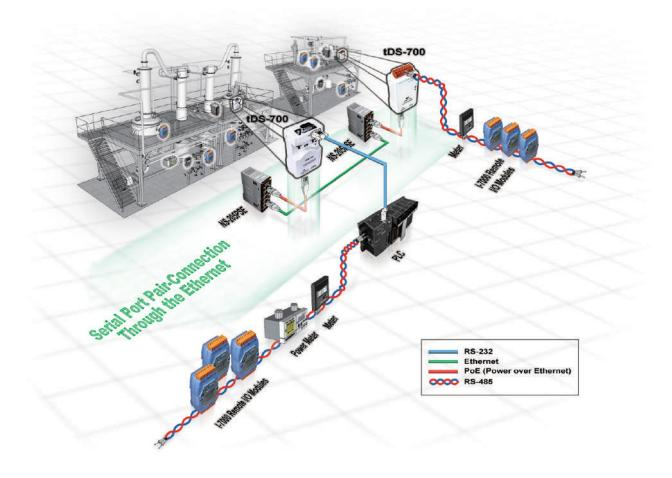




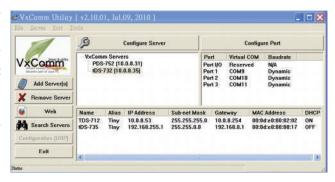
Tiny Serial-to-Ethernet Device Server

### **■** Introduction

The tDS-700 is a series of Serial-to-Ethernet device servers designed to add Ethernet and Internet connectivity to any RS-232 and RS-422/485 device, and to eliminate the cable length limitation of legacy serial communication. By using the VxComm Driver/Utility, the built-in COM port of the tDS-700 series can be virtualized to a standard PC COM port in Windows. Therefore, users can transparently access or monitor serial devices over the Internet/Ethernet without software modification. Note: For multiple TCP connections on the same serial port, use PDS-700 instead.



The VxComm Driver/Utility supports the most popular operating system in the world, including 32/64-bit Windows 7 SP1/10/2012/2016. **The virtual COM works transparently and is protocol independent, enabling perfect integration with your current central computer.** The utility provides an easy configuration interface that can be used to quickly create and map virtual COM ports to one or several tDS-700 modules. In addition, the utility contains a built-in terminal program, so users can send/receive command/data via the terminal program for easy testing.



The tDS-700 device servers can be used to create a pair-connection application (as well as serial-bridge or serialtunnel), and can then route data over TCP/IP between two serial devices, which is useful when connecting mainframe computers, servers or other serial devices that do not themselves have Ethernet capability. By virtue of its protocol independence and flexibility, the tDS-700 meets the demands of virtually any network-enabled application.

The tDS-700 features a powerful 32-bit MCU to enable efficient handling of network traffic. It also has a built-in web server that provides an intuitive web management interface to allow users to modify the settings of the module, including DHCP/Static IP, gateway/mask and serial ports.

Based on an amazing tiny form-factor, the tDS-700 achieves the maximum space savings that allows it to be easily installed anywhere, even directly attached to a serial device or embedded into a machine.

The tDS-700 series also contains a built-in CPU watchdog, which automatically resets the CPU if the builtin firmware



is operating abnormally, or if there is no communication between the tDS-700 and the host for a predefined period of time (system timeout). This is an important feature that ensures the tDS operates continuously, even in harsh environments.



The tDS-700(non-T) offers true IEEE 802.3af-compliant (classification,Class 1) Power over Ethernet (PoE) functionality using a standard category 5 Ethernet cable to receive power from a PoE switch such as the NS-205PSE. If there is no PoE switch on site, the tDS-700 will also accept power input from a DC adapter. The tDS-700 is designed for ultra-low power consumption, reducing hidden costs from increasing fuel and electricity prices, especially when you have a huge amount of device servers installed. Reducing the amount of electricity consumed by choosing energy-efficient equipment can have a positive impact on maintaining a green environment.

The tDS-712 is equipped with a male DB-9 connector, while other models are equipped with a removable terminal block connector to allow easy wiring, and also supports automatic RS-485 direction control when sending and receiving data.

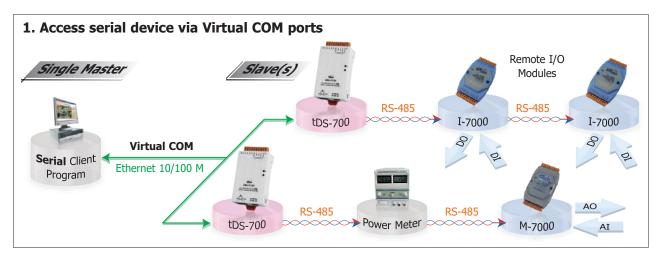
### Applications

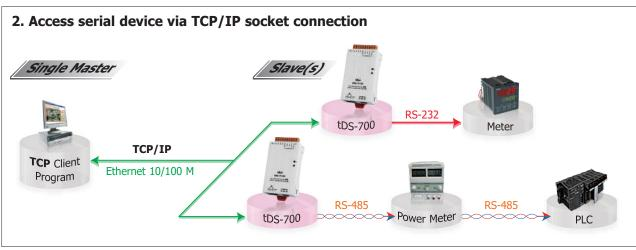


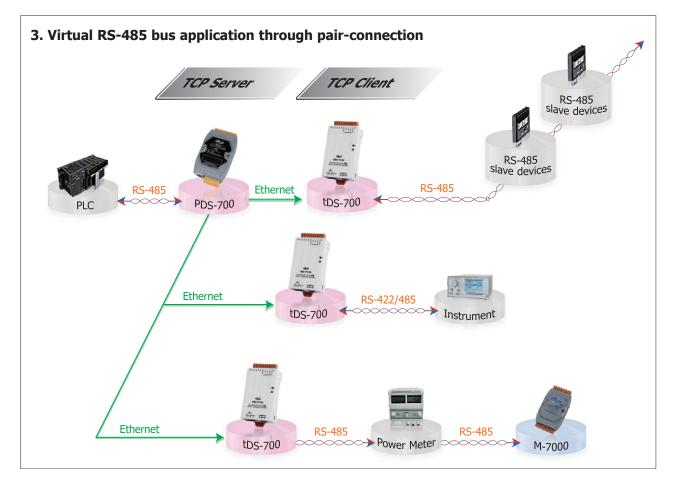


Comparison Table	tDS-700 Series	tDS-700-T Series	PDS-700 Series	
Ethernet	10/100 M, PoE	10/100 M	10/100 M	
Programmable	_	_	Yes	
Virtual COM	Yes	Yes	Yes	
Virtual I/O	_	_	Yes	
DHCP	Yes	Yes	Yes	
Web Configuration	Yes	Yes	Yes	
UDP Search	Yes	Yes	Yes	
Multi-client	_	_	Yes	
Remarks	Cost-effective	Cost-effective	_	





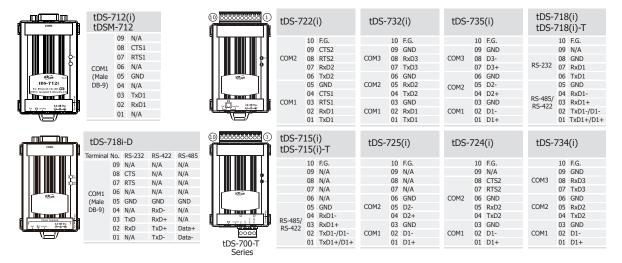




# Specifications

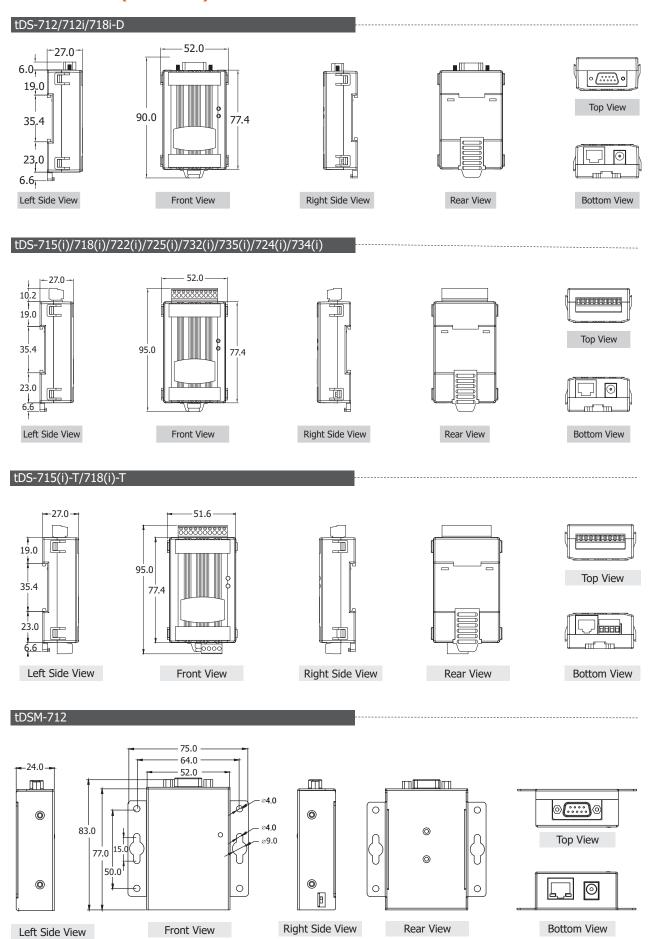
Models		tDS-712 tDS-712i tDSM-712	tDS-722 tDS-722i	tDS-732 tDS-732i	tDS-715 tDS-715i tDS-715-T tDS-715i-T	tDS-725 tDS-725i	tDS-735 tDS-735i	tDS-718 tDS-718i tDS-718-T tDS-718i-T	tDS-718i-D	tDS-724 tDS-724i	tDS-734 tDS-734i
System	1										
CPU		32-bit MCU									
Commu	unication Interface										
Etherne	et	10/100 Base-TX, 8-pin RJ-45 x 1, (Auto-negotiating, Auto-MDI/MDIX, LED indicator)									
700 Series		IEEE 802.3af, Class 1									
PoE	700-T Series	-									
		3 x RS-485			1 x RS-485 1 x RS-232	1 x RS-485 2 x RS-232					
Self-Tur	ner		-		Yes, automa	tic RS-485 dir	ection control				
Power 1	Isolation	1000 VDC for	tDS-722i/ 732	2i/718i-D							
Signal 1	Isolation	3000 VDC for	tDS-712i/ 71!	5i/725i/735i/7	'18i/724i/734i/	715i-T/ 718i-7	-				
ESD Pro	SSD Protection +/-4 kV										
COM Port Capability (16C550 or compatible UART)											
Baud R	ate	115200 bps Max.									
Data Bi	it	5, 6, 7, 8									
Parity		None, Odd, Even, Mark, Space									
Stop Bi	t	1, 2									
Power											
Power 1	Power Input IEEE 802.3af, Class 1 for PoE; +12 ~ 48 VDC for DC Jack										
Power (	Power Consumption 0.07 A @ 24 VDC										
Mechar	nical										
Connec	Male DB-9 x 1 for tDS-712(i)/ 718i-D 10-pin Removable Terminal Block x 1 for tDS-722(i)/ 732(i)/ 715(i)/ 725(i)/ 735(i)/ 718(i)/ 724(i)/ 734(i)/ 715(i)-T/ 718(i)-T										
Dimens	sions (W x L x H)	52 mm x 27 mm x 95 mm (tDS-712: 52 mm x 27 mm x 90 mm) (tDSM-712: 75 mm x 24 mm x 83 mm)									
Installa	ition	DIN-Rail mounting									
Case		Metal for tDSM-712; Plastic for others.									
Environment											
Operati	ing Temperature	-25 °C ~ +75 °C									
Storage	e Temperature	-30 °C ~ +80 °C									
Humidi	nidity 10 ~ 90% RH, non-condensing										
Note: COM1 = TCP Port 10001, COM2 = TCP Port 10002, COM3 = TCP Port 10003											

## Apparances





# **■** Dimensions (Units: mm)



## **■** Ordering Information

Non-Isolated	Isolated	Tiny Device Server with PoE and DC Jack: Include one CA-002 cable
tDS-712 CR	tDS-712i CR	Tiny (1x RS-232) Serial-to-Ethernet Device Server with PoE (RoHS)
tDS-722 CR	tDS-722i CR	Tiny (2x RS-232) Serial-to-Ethernet Device Server with PoE (RoHS)
tDS-732 CR	tDS-732i CR	Tiny (3x RS-232) Serial-to-Ethernet Device Server with PoE (RoHS)
tDS-715 CR	tDS-715i CR	Tiny (1x RS-422/485) Serial-to-Ethernet Device Server with PoE (RoHS)
tDS-725 CR	tDS-725i CR	Tiny (2x RS-485) Serial-to-Ethernet Device Server with PoE (RoHS)
tDS-735 CR	tDS-735i CR	Tiny (3x RS-485) Serial-to-Ethernet Device Server with PoE (RoHS)
tDS-718 CR tDS-718i CR		Tiny (1x RS-232/422/485) Serial-to-Ethernet Device Server with PoE (RoHS)
150 710 011	tDS-718i-D CR	(10-pin Terminal Block Conntecor for tDS-718/718i, Male DB-9 Conntecor for tDS-718i-D)
tDS-724 CR	tDS-724i CR	Tiny (1x RS-232 and 1x RS-485) Serial-to-Ethernet Device Server with PoE (RoHS)
tDS-734 CR	tDS-734i CR	Tiny (2x RS-232 and 1x RS-485) Serial-to-Ethernet Device Server with PoE (RoHS)
tDSM-712 CR	-	Tiny (1x RS-232) Serial-to-Ethernet Device Server with PoE (Metal case, RoHS)

Non-Isolated	Isolated	Tiny Device Server with DC Terminal Block	
tDS-715-T CR	tDS-715i-T CR	Tiny (1x RS-422/485) Serial-to-Ethernet Device Server (RoHS)	
tDS-718-T CR	tDS-718i-T CR	Tiny (1x RS-232/422/485) Serial-to-Ethernet Device Server (RoHS)	

## Accessories

### CA-002

DC jack to 2-wire Power Cable, 30 cm (RoHS)



## CA-PC09F

DB9 connector Female with plastic cover (Solder Type) (RoHS)



#### CA-0915

DB9 Male to DB9 Female Cable [RS-232: Pin1-Pin9], 1.5 M (RoHS)



# UP0061D-12PA58G CR

Wall mount power supply; Input range 90~240 VAC; Output 12 VDC/0.5 A, 6 W; two pins USA plug (RoHS)



#### CA-0910F

DB9 Female to DB9 Female Cable [RS-232: Pin1-Pin9], 1 M (RoHS)



## NS-205PSE CR

Unmanaged 5-port 10/100 Mbps PoE (PSE) Ethernet Switch (RoHS)



### **CA-0910N**

DB9 Female to DB9 Female crossover Cable [RS-232: Pin2, Pin3 and Pin5] , 1 M (RoHS)



## NS-205PSE-24V CR

Unmanaged 5-port 10/100 Mbps PoE (PSE) Ethernet Switch; 24 Vbc Input (RoHS)

